

Who we are

Leader of Smart Industrial IoT Solutions

8,000

1.9bn

Employees

Revenue (EUR)*

100m

>10%

Net Result (EUR)*

Organic growth p.a.*

Member of SDAX®
Member of TecDAX®

Candidate for MDAX®

HQ in Austria; listed in Germany



 Focused on the large, diverse and growing Industrial IoT market (IIoT) + GreenTec

Fully integrated technology platform Integrated (SW+HW) solutions for smart factories, transportation, data connectivity, medical and smart energy

› Driven by customers success, blue-chip customers

Highly diversified customer base, top 10 customers account for approx. 12% of revenues, >4,500 customers in total

Leading provider of disruptive IoT connectivity technology

Real time 5G/6G connectivity, susietec® toolset, Kontron operating system, 3,600 engineers

^{*}Management estimates for 2024 and organic growth mid-term guidance.

The IoT Market



Key Metrics

64 billion


connected IoT devices by 2025 worldwide (from 29 billion in 2022)

\$ 148.6 billion

Industrial IoT revenue with a 11.4% CAGR from 2022

31% growth

machines connected to the Internet by 2025



21% adoption

of 5G across mobile internet connections by 2025



Focus Industries









High entry barriers: single source customization – real time software – expensive customer products with low volume

Kontron acquires Katek - details



18 January 2024	Kontron signed an agreement to buy 8,587,138 shares (= approx. 59.4%) of KATEK SE conditional to antitrust approvals – closing/consolidation expected early March 2024
Price	EUR 128.8m (EUR 15 per share), no capital increase for financing expected
Management	Katek CEO Koppitz resigned, departing Feb 29th, to be replaced by Kontron CEO Hannes Niederhauser Katek CFO Fues will remain and move to Kontron executive board
April	Kontron will release after closing a mandatory tender offer to acquire 100% of Katek at EUR 15 per share and delist Katek Optional Kontron share offer for KATEK shareholders; pending Bafin approval

KATEK: International company with German headquarter

Strong Footprint as First Mover with Green Technologies



eMobility, Renewables/Solar, Aerospace & Defense, Electronics





>1,500 customers (e.g. Porsche, Viessmann, Bosch)

EUR >750m (2023E) Revenues







HQ Munich, Germany Footprint in Europe, North America and Asia

EUR 38m (2023E) adj. EBITDA EUR 26.8m (1-9M 2023) opCF





>3,200 employees

Investment Rationale: Complementary solutions

Transform pioneering Green Technologies with leading IoT software



KATEK

Pioneering Green technologies

- Power electronics (inverters) for solar energy storage systems
- > Charging solutions for electric vehicles



kontron

Leading IoT Software technology provider

- Internet access with Firewall security
- Remote control and grids
- Remote maintenance

- > Upgrade GreenTec products
- Increase Gross Margin > 5%
- Increase profitability > 5%
- 10m of cost reductions

Integration strategy: Increase Katek Gross Margin from 31% to 40% in 2025



Focus on GreenTec (GM > 45%)

Emobility charger EUR 500m contract by major OEMs

- 1. Add Kontron Software
- 2. Charger = IoT, implement KontronOS, remote maintenance, security
- 3. Charge with sunlight or reduced electricity supplier cost

Solar inverters

- 1. #1 in Germany, add smart balcony systems + battery storage
- 2. Kontron Software to connect with smart grid

Reduce/improve low margin business

- 1. Phasing out of low margin manufacturing,
- 2. Add engineering to EMS = ODM

We did it already Case Study: Acquisition of old Kontron in 2016



in EUR m	Kontron before acquisition 2016	Kontron after acquisition 2017	Comment
Revenues	360	380	
Gross Margin (in %)	22%	35%	+13% margin increase adding Software to K-Hardware
Opex	100m	90m	Synergies, no firing wave
EBITDA Margin (in %)	-10%	11%	Mainly margin increase

We did it already Case Study: Acquisition of old Kontron in 2016





Old Kontron: Embedded hardware



- → IoT + Industry 4.0 solutions
- → Software integration
- → Higher margin business
- → New business developed: Security, IoT, smart factories



>10 M&A deals since 2016 *** Successfull integrator *** Turning around companies

Kontron financials – after KATEK acquisition

Agenda 2025 will be achieved



in EUR m	Kontron 2023E	Kontron (incl. Katek) 2024E	Comment
Revenues	1,200	1,900	Agenda 2025 within reach
Gross Margin (in %)	39%	37%	Phase out low margin business to achieve > 40% in 2025
Net profit	>72m	100	39% net profit growth (2024) after 28% in 2023
Employees	Approx. 4,700	Approx. 8,000	Increasing manpower & engineering strength
Equity ratio	39%	37%	2025: Back to 40%
Cash	292 (9/23)	255	Assumptions: no additional share buy backs; Already in place: EUR 130m non-utilized lines
Net cash	>70	-95	<0.75x EBITDA expected, will improve in view of planned inventory reduction

Kontron 2024 structure (incl. KATEK consolidation starts March 2024)

kontron KATEK

10 new divisions in 3 segments

Europe

Industrial

OT Services

230m

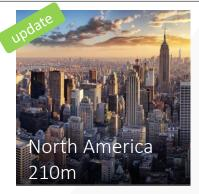
620m







Global








Software & Solutions





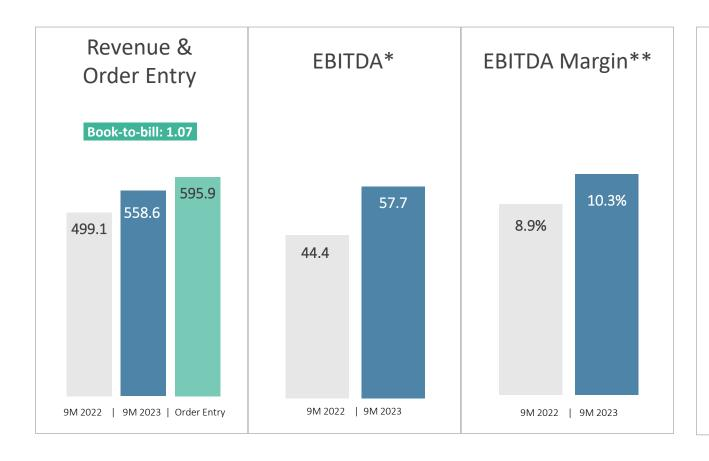






Europe: Biggest segment





Industrial

Shows strong growth driven by smart factories and defense

Communications

> Growth potential in Communications/5G, driver in 2025

IoT services

> EBITDA margin burdened by transformation into IoT service unit

Segment trend

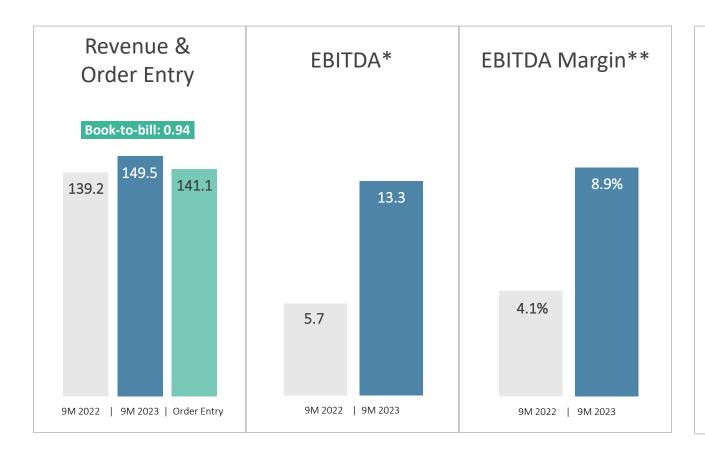
- Our backbone: Basic technologies for the segments
 "Global" and "Software + Solutions"
- > EBITDA margin burdened by IT service transformation, to achieve 12% after completion in 2024, good progress in 2023
- > 3,266 FTEs, thereof 1,905 engineers



Target is to increase EBITDA margin in 2025 to 12%

Global: Back to normal profitability





North America

- > Solid growth, avionics recovery, strong defense
- Ongoing price increases base for improved numbers
- > Weaker USD burdens numbers slightly

Asia

> Business stable but macroeconomics slightly weaker

Segment trend

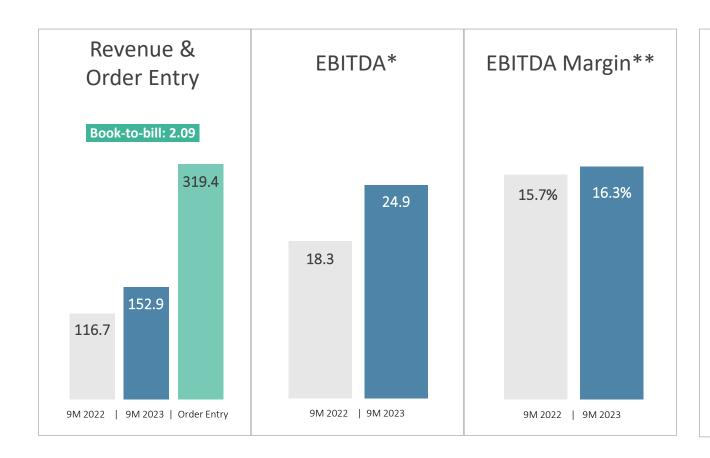
- > Acts as a sales channel to sell European technology
- > Local engineering for customization
- Process to build sales + support channel for the complete Kontron technology portfolio
- > 467 FTEs, thereof 186 engineers



Today 20% of revenues in North America + Asia; target 30% midterm driven by superior technology

Software & Solutions: Fast growing





Transportation (high-speed trains)

- > High-speed trains are driven by political support, high resilience against macroeconomic influences
- Market leader in Europe for GSM-R

Software (susietec®)

- > susietec[®] is driven by connectivity
- > Target is to include susietec® into all sold hardware
- > Expand susietec® to America by Bsquare acquisition

Segment trend

- Margin trend growing y-o-y, quarterly seasonal deviations due to duration of solutions projects
- > Licenses drive also basic technology sales
- > Highest amount of recurring revenues and SLAs
- > 1,007 FTEs, thereof 728 engineers



Will be the biggest segment by 2025

Strongest brainpower in the industry

kontron KATEK

susietec® IoT software framework

Extending susietec® portfolio by Bsquare SquareOne Release of **KontronOS** (highest security standard) EUR 100m pure software revenues



Excellent pool of engineers supported by lean organization

Mission-critical control systems for high-speed trains


- > European Train Control System Level 3 Approval
- > New standard FRMCS will accelerate migration and requires 5G



Artificial Intelligence

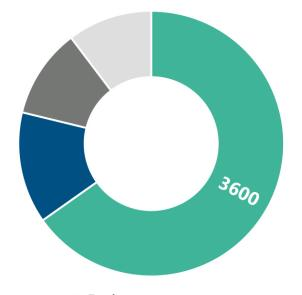
- > HAILO chips for customized scalable applications
- > video surveillance, defect detection, robotics
- > EUR 29m in design wins





Green Technologies

- > IoT connected solar systems (smart home)
- > Smart emobility changers conncted to the grid

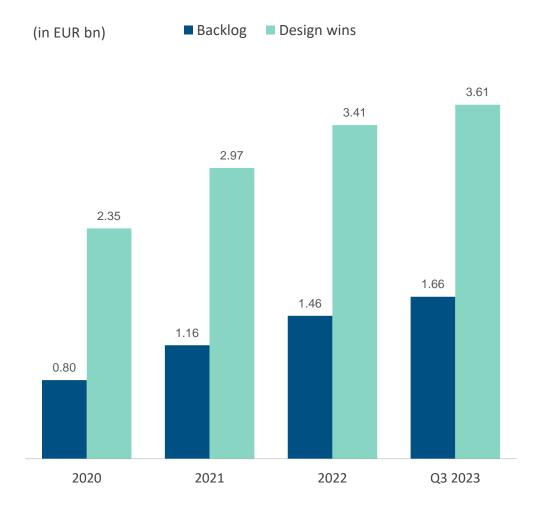


- Engineers
- Production & Logistics
- Sales
- Admin

Backlog and Design Wins

Development since 2020





Top Design Wins in 9M 2023	Country	Volume EUR
Railway	FR	150m
Avionics	US	90m
Medical	DE	60m
Railway/Security	FR	60m
Telecommunication	AT	50m
Medical	DE	50m
Defense	US	42m
Railway	SK	40m
Industrial	US	35m
Defense	US	34m

Our competition Outlook



Selected competitors in Industrial IoT	Revenue (in USD m)	Region
Curtiss Wright*	2,600	North America
Kontron	2,400**	Europe
Advantech	2,200	Asia
Beckhoff	1,600	Europe
ABB B&R	1,100	Europe
Mercury*	1,000	North America
Adlink	380	Asia
Seco	215	Europe
Eurotech	100	Europe
% as of total market (USD 148bn)	7%	

^{*} Also not Industrial IoT revenues

Our distinctive competitive advantages

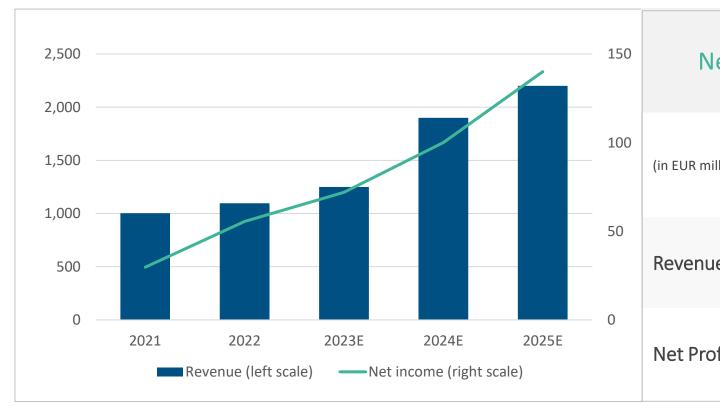
- > Unmatched R&D scale
 - > >3,600 FTEs, annual budget of EUR 200m
- **Cost efficient** solutions
 - > (EUR 45k p.a.) in-house engineering resources in CEE
- > **Differentiated technology** platform
 - > Purpose-built solutions for high-value low-volume use cases
- Deep and established relationships in the ecosystem
 - > Intel, ARM, FoxConn, Microsoft, Siemens, GE, Nvidia, Hailo

^{**} FY25 revenue guidance of EUR 2,200m

Kontron Guidance for 2024



Net profit of EUR >87m and revenues of EUR 1,400m expected for 2024







Vision 2030: Transformation to IoTaaS / SLAs will boost Net Earnings close to 10%

Why invest in Kontron?



Profitable long-term growth



- Excellent position to profit from the megatrends digitalization, AI and sustainability via IoT products
- > Expand high-margin high-growth software business
- Utilize European technology worldwide
- Highly diversified, global and long-term customer base in a niche market with high entry barriers
- > Track record of value-accretive M&A

Strong financial position



- Cash conversion rate target of 75%
- > Solid tax shield in Austria for the next 2 years
- > Favorable low debt profile in high interest environment
- High cash position after sale of majority of IT Services business for EUR 392m in December 2022

Engineering excellence



- Unmatched R&D power of 3,600 engineers and annual investment of EUR 200m
- Cost efficient in-house engineering resources in CEE
 (average salary: 45k p.a.) as an attractive Western employer
- Increasing share of software in the portfolio: proprietary IoT toolset susjetec®
- Customized IoT solutions for Smart Factories, Medical, Defense,
 5G Connectivity, Avionics, Transportation, Smart Energy

Attractive shareholder return



- Strong cash generating business
- 50% of net income distributed as a dividend and/or to use for share buybacks
- Record dividend of EUR 1 per share paid out in 2023



Disclaimer

This document includes 'forward-looking statements'. Forward-looking statements are all statements, which do not describe facts of the past, but containing the words "believe", "estimate", "expect", "anticipate", "assume", "plan", "intend", "could", and words of similar meaning. These forward-looking statements are subject to inherent risks and uncertainties since they relate to future events and are based on current assumptions and estimates of Kontron AG, which might not occur at all or occur not as assumed. They therefore do not constitute a guarantee for the occurrence of future results or performances of Kontron AG. The actual financial position and the actual results of Kontron AG, as well as the overall economic development and the regulatory environment may differ materially from the expectations, which are assumed explicitly or implicitly in the forward-looking statements and do not comply to them. Analysts and investors, and any other person or entity that may need to take decisions or prepare or release opinions about the shares / securities issued by Kontron AG are cautioned not to place undue reliance on those forward-looking statements, which speak only as of the date of this document. Past performance cannot be relied upon as a guide to future performance.

Except as required by applicable law, Kontron AG undertakes no obligation to revise these forward-looking statements to reflect events and circumstances after the date of this presentation, including, without limitation, changes in Kontron's business or strategy or to reflect the occurrence of unanticipated events. The financial information and opinions contained in this document are unaudited and are subject to change without notice. This document contains summarized information or information that has not been audited. In this sense, this information is subject to, and must be read in conjunction with, all other publicly available information, including if it is necessary, any fuller disclosure document published by Kontron AG. None of the Company, its subsidiaries or affiliates or by any of its officers, directors, employees, advisors, representatives or agents shall be liable whatsoever for any loss however arising, directly or indirectly, from any use of this document its content or otherwise arising in connection with this document.

This document or any of the information contained herein do not constitute, form part of or shall be construed as an offer or invitation to purchase, subscribe, sale or exchange, nor a request for an offer of purchase, subscription, sale or exchange of shares / securities of Kontron AG, or any advice or recommendation with respect to such shares / securities. This document or a part of it shall not form the basis of or relied upon in connection with any contract or commitment whatsoever.

This document does not constitute an offer to purchase securities in the United States, Canada, Australia, South Africa and Japan. Securities, including the bond of Kontron AG may not be sold or offered for sale within the United States or to or for the account of / in favor of US citizens (as defined in Regulation S under the U.S. Securities Act of 1933 in the current version (the "Securities Act") unless they are registered under the regulations of the Securities Act or unless they are subject to an exemption from registration. Neither Kontron AG nor any other person intend to register the offer or a part thereof in the United States or to make a public offer of the securities in the United States.

kontron

Explore the Kontron Group

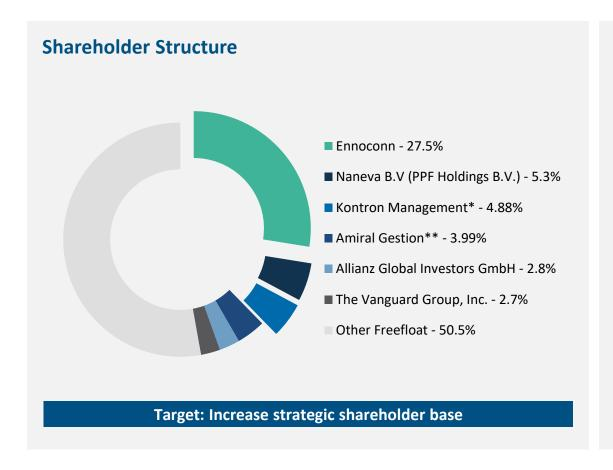
We are a fast-moving multinational technology leader.

APPENDIX

The Kontron Share

SDAX® & TecDAX® member and candidate for MDAX®





Alster Research	Buy: EUR 32.00
Erste Group	Buy: EUR 26.50
Hauck & Aufhäuser	Buy: EUR 30.00
Jefferies	Buy: EUR 29.00
Kepler Cheuvreux	Buy: EUR 25.00
Pareto Securities	Buy: EUR 28.00
Stifel	Buy: EUR 27.00
Warburg Research	Buy: EUR 26.00
Median Target Share Price	EUR 27.50

^{*}Voting Rights Announcement 5.12.2023

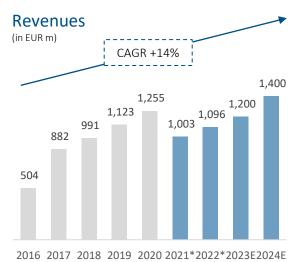
^{**} Voting Rights Announcement 15.11.2023

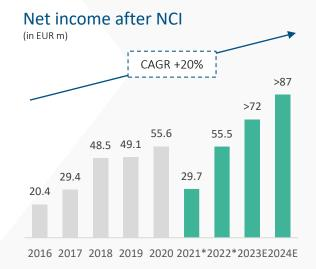
Kontron Key Figures

Strong growth in profitability, while P/E ratio historically down



in EUR mn	2016	2017	2018	2019	2020	2021*	2022*	2023E	2024E
Revenues	503.7	882	990.9	1,122.9	1,254.8	1,002.9	1,096.1	1,200	1,400
EBITDA Margin (in %)	6.8%	7.7%	9.1%	9.9%	10.4%	9.0%	10.0%	>11%	>11%
Net Income after NCI	20.4	29.4	48.5	49.1	55.6	29.7	55.5	>72	>87
Share price (weighted average in EUR)	8.3	14.3	21.0	20.0	20.2	19.6	15.3	19.5	n.a.
P/E ratio	26.4	41.8	22.6	28.4	22.4	19.6	4.2	19.1	15.8**







^{*} Continuing operations - adjusted for sale of IT service business

^{**} Based on closing price 31.12.2023: EUR 21.5

Kontron Group Balance Sheet

Equity and liquidity very strong



in m EUR	9/30/2023	12/31/2022
NON-CURRENT ASSETS	447.5	412.1
Fixed Assets	415.9	379.0
as of Property, plant and equipment	104.0	95.5
as of Goodwill	199.8	189.4
Other Assets	31.5	33.1
CURRENT ASSETS	889.2	1,028.8
Inventories	250.0	192.6
Trade receivables	167.3	148.1
Contract Assets from Customers	57.7	54.2
Cash and cash equivalents	292.3	437.8
Other receivables and prepayments	121.7	189.7
assets classified as held for sales	0.0	6.3
Total Assets	1,336.6	1,440.9

in m EUR	9/30/2023	12/31/2022
EQUITY	617.6	635.7
accumulated results	439.7	449.6
as of Treasury shares	-9.6	0.0
NON-CURRENT LIABILITIES	138.6	252.6
Long-term loans and borrowings	64.1	193.8
Other Non-Current Liabilities	74.5	58.9
CURRENT LIABILITIES	580.4	552.6
Trade payables	228.2	226.3
Contract Liabilities from Customers	73.9	78.5
Short-term loans and borrowings	155.6	125.7
Other Current Liabilities	122.7	117.3
liabilities classified as held for sale	0.0	4.8
Total Liabilities & Equity	1,336.6	1,440.9
Equity Ratio	46.2%	44.1%
Total Net Cash/(Net Debt)*	72.7	118.3
Working Capital excluding IFRS 15**	189.1	114.4
Working Capital excluding IFRS 15** (31.9	.2022): 211.0	



Strong cash position: EUR 292m cash + EUR 59m open payment from Vinci (despite EUR 73m dividend + SBB and EUR 108m debt paid)

^{*} Definition Net Cash: Cash and cash equivalents less non-current and current financing liabilities (excl. liabilities from leasing according to IFRS 16)

Update on ESG



Achievements

- MSCI: BBB (stable since 2021)
- EcoVadis: rated above industry average
- > Sustainalytics: 20.2 (medium* risk)







> UN Global Compact joined and 9 SDGs identified we support



Update material analysis ✓

> Education

Kontron Leadership Academy (focus on female employees) Data Security Training Focus

> Employee Survey – conducted among approx. 5,000 employees

Outlook & Targets

- > Increasing interest of sustainable investors to be met
- Customers and Investors CO₂ disclosure requests more often

Making our data easily accessible and transparent to our diverse stakeholder groups will become increasingly important

- Carbon Disclosure Project experience 🗸
- > EU Taxonomy requirements expected to be extended
- Implementation of scope I and II to be achieved until 2023
- > Kontron's Green Products communicating our products better

Preparation scope I and II

Reporting expansion (incl. EU Taxonomy) ✓

ESG-Goal extension ✓

FSG-Risk assessment ✓

Evaluation ESG-Goals
Implementation stage launched
Enhanced reporting
according to EU Taxonomy
and ESG standards

Implementation finalized
Continuous improvement process

Continuous stakeholder dialogue ✓

2021 2023

*Sustainalytics' low risk rating starts at <20